


ZENTANGLE!









artsdrop.co.uk

6SEND-VI

Activity created by



www.timeoutcalderdale.co.uk

ZENTANGLE!

Draw a square or rectangle

Now make patterns inside your shape on the paper

2. TRY THIS:

Make large and small patterns and shapes

Use thick and thin lines

Make up your own patterns

- hearts, wavy lines
- mix them all up together!

Colour in your designs with bright colours

NOW TRY:

Lay a few shapes next to each other when they are finished to make a large zentangle!